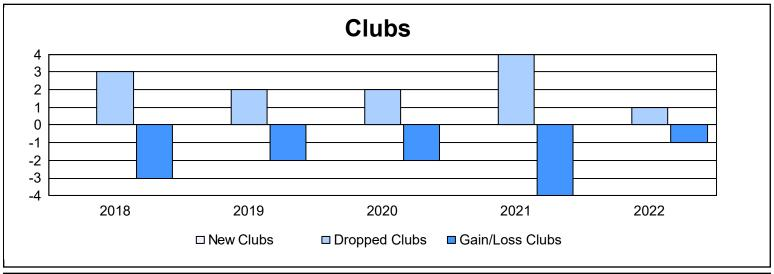
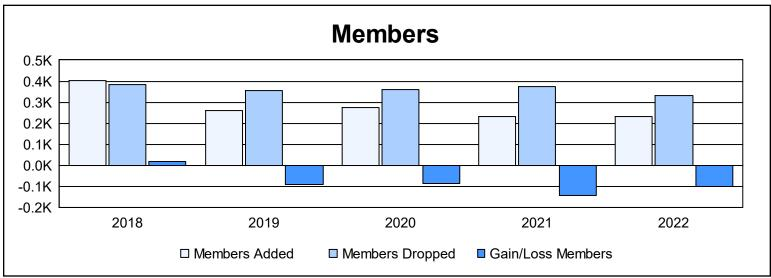
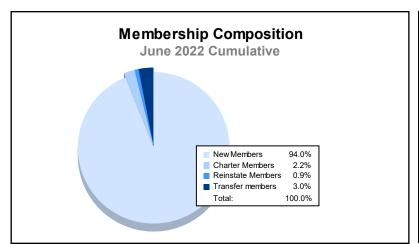
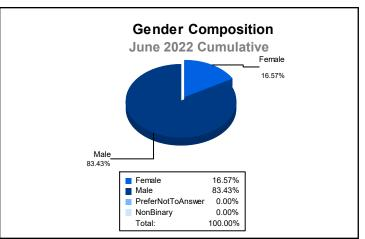
District 335 C As of June 2022 Cumulative

Year	New Clubs	Dropped Clubs	Gain/ Loss Clubs	New Members	Charter Members	Reinstate Members	Transfer Members	Total Member Added	Total Members Dropped	Gain/ Loss Members
2017-2018	0	3	-3	380	0	7	14	401	385	16
2018-2019	0	2	-2	249	0	2	11	262	355	-93
2019-2020	0	2	-2	259	0	2	13	274	361	-87
2020-2021	0	4	-4	220	0	8	2	230	376	-146
2021-2022	0	1	-1	218	5	2	7	232	331	-99
Average	0	2	-2	265	1	4	9	280	362	-82









MBR0065 Page 2 of 2 6/8/2023 7:56:39AM